CBRab

4-H Cloverbud RABBIT

Project Book



CLOVERBUD
5-7 Year Old

Name: _____

Club Name: _____

Your Age: _____ Years in 4-H: _____

Melinda M Hogan, Lake County 4-H 10/98

Revised August 2006 by Vera Collins Lake County 4-H Secretary Available on line at http://lake.ifas.ufl.edu/4-H/Projects.htm

Getting Started.....

This year I want to learn these things about rabbits

_____

_____

_____

This year try to do some of the activities from this list:

(Tell my club something I learned about my project.
(Show my club something I learned to do with my project.
(Visit a rabbit breeding farm.
(Go to a rabbit show other than Lake County Fair.
(Show my project rabbit (s) at the Lake County Fair.
(Raise some bunnies.
(Take pictures of my project pet.

All About my Project Pet (s) ...

Name	Type/Breed	Sex

Draw a picture of your project pet (s):

Taking Care of my Rabbits....

Where do you keep your rabbit (s)? _____

_____

_____

_____

What do you feed your rabbit (s)? _____

_____

_____

_____

What is the proper way to hold your rabbit (s)? _____

_____

_____

_____

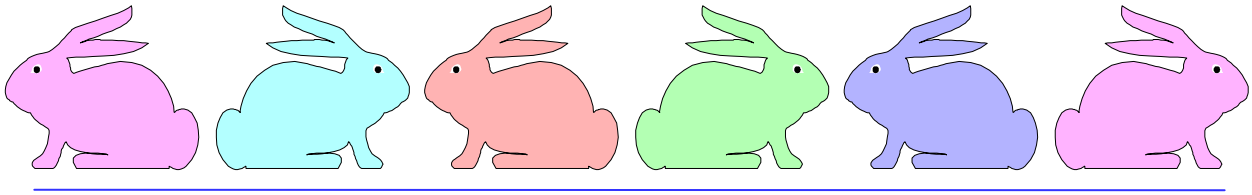

The Parts of a Rabbit.....

Write in the parts of the rabbit and color it to look like your project rabbit.

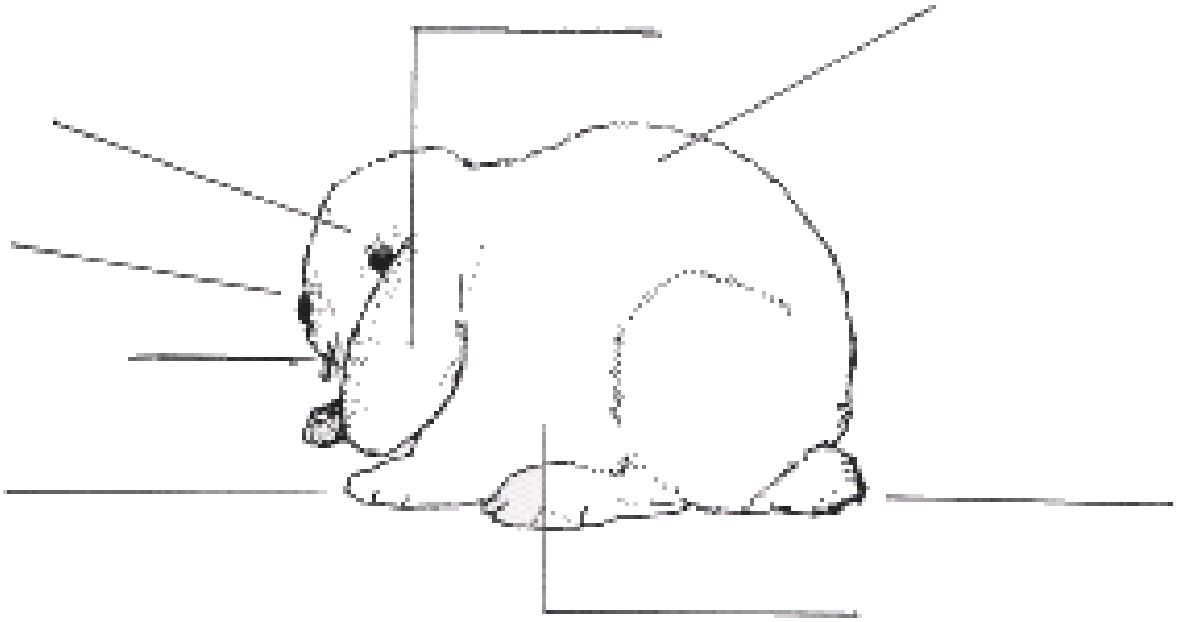

Parts of a Rabbit:

Tail	Ear	Belly	Nose
Back	Foot	Eye	Mouth

Breeds of Rabbits.....

Choose two breeds of rabbit and do the following:

1) List the breeds.
2) Decide if each breed is used for meat or fur.
3) Draw and color a picture of the breed.

Breed: _____

Meat Or Fur

Breed: _____

Meat Or Fur

Project Story.....

Talk about what you did with your 4-H rabbit project this year.



My 4-H Cloverbud Project Summary

(My name is: _____

(Age: _____ Grade in school: _____

(My address is: _____

_____

(I belong to the: _____ club.

(I have been a 4-H member for _____ year (s).

(I completed the following Projects this year:

_____

_____

_____

(Did you do..... Check U

Show and tell, 4-H demonstration	' Yes	' No
Exhibit something you made	' Yes	' No
Project activity sheets or workbooks	' Yes	' No



Complete these questions if you can:

Some of my favorite project activities I worked on this year were:

_____

_____

_____





This year I learned to:

_____

_____

_____

Next year I want to learn about:

_____

_____

_____

I my club I got to: _____

_____

_____

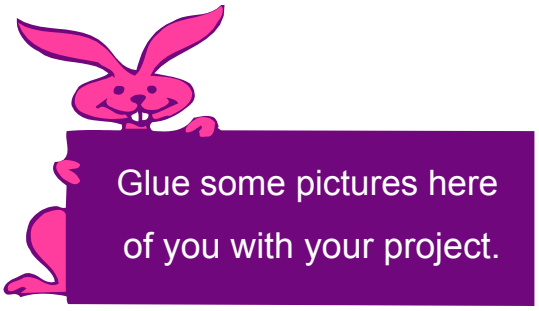

Here are some pictures or drawings of my project activities.

My favorite things in 4-H this year were:

_____

_____

_____

_____

Instructions:

(Fill out the 4-H Cloverbud Project Summary one time at the end of the 4-H year.

(For each project you participate in, you can attache project books or worksheets to show your accomplishments.

(this information will be reviewed and you will be recognized for your participation.

COOPERATIVE EXTENSION SERVICE, UNIVERSITY OF FLORIDA, INSTITUTE OF FOOD AND AGRICULTURAL SCIENCES. Larry R . Arrington, Director, in cooperation with the United States Department of Agriculture, publishes this information to further the purpose of the May 8 and June 30, 1914 Acts of Congress; and is authorized to provide research educational information and other services only to individuals and institutions that function with non-discrimination with respect to race, creed, color, religion, age, disability, sex, sexual orientation, marital status, national origin, political opinions or affiliations. The information in this publication is available in alternate formats. Single copies of extension publications (excluding 4-H and youth publications) are available free to Florida residents from county extension offices. Information on copies for out-of state purchase is available from IFAS-Extension Bookstore, University of Florida, PO Box 110011, Gainesville, FL 32611-0011. Information about alternate formats is available from IFAS Communication Services, University of Florida PO Box 110810, Gainesville, FL 32611-0810.

C:\Documents and Settings\collinsv\Desktop\4-H\#1 CLOVERBUD\W RABBIT.wpd